

BROW LAMINATION ONLINE CERTIFICATE

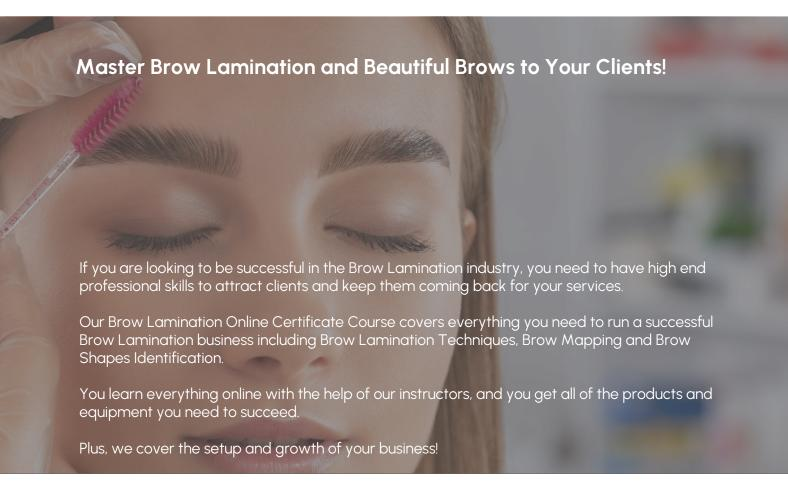
SKILLS TRAINING TO LAUNCH YOUR CAREER

WWW.NIOB.CO.NZ



BROW LAMINATION

Brow Lamination | Brow Mapping | Brow Shapes | Sanitation & Hygiene | Record Keeping | Skin Anatomy | Fitzpatrick Levels and More



The Best Online System Available

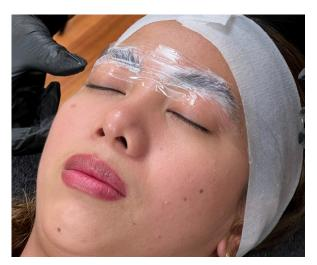
Our Mobile App and Video Feedback make online learning with us more effective than any other school!

Hands On Trainers - 7 Days / Week!

You have access to our trainers 7 days a week to keep you moving through your course!

Products & Equipment Included

You get everything you need to do your course and continue providing services once complete!



Who is This For?

This course is suitable for anyone who wishes to get into the Brow Lamination Industry, whether working in a salon, starting a home business or even your own salon. Our students range from school leavers to more mature career changers & everyone in between!

Key Information:

- 4 weeks to Complete
- Lifetime Access, No Time Limits
- Certificate of Completion
- Access to Trainers 7 Days / Week
- Payment Options from \$25.00 / Week

COURSE OVERVIEW

Brow Lamination Skills Certificate

Our Brow Lamination Certificate course is designed to take you from no skills to being a high end Brow Lamination Technician in as little as 4 weeks.

You will learn everything step by step, enabling you to work in the industry or start your own business.

Nothing is missed in this course. You will start with the fundamentals of health and safety. Then you will work your way through the basic skills, all the way to performing a Brow Lamination procedure.

Everything is delivered online, so you have the flexibility you need to complete the course in your own time around your other commitments.

Some of the skills you will learn include Brow Lamination, Brow Mapping, Brow Shapes, Sanitation & Hygiene, Record Keeping, Skin Anatomy and Fitzpatrick Levels.

There is a breakdown below covering all topics covered in the course

Career Pathways

Work From Home: More and more people are looking for the flexibility and freedom of working from home. Setting up and running your own home salon can be the perfect way to earn a great income while working your own hours.

Work in a Salon: The beauty industry is always busy and like a lot of industries at the moment, Beauty Salons just can't get enough good staff who can deliver great services. With the right skills, you can fill the gap and earn a great living doing what you love.

Start a Salon: If you're up for an adventure, then starting your own stand alone Beauty Salon may be for you. There are more upfront costs and commitments, but the rewards can be enormous. Your first step is gaining the right skills!

Rent a Room: A popular option that gives you the presence of a salon, without the setup cost. Many salons have spare space and will rent out that space and chair to skilled beauty professionals to do their thing! You can be up and going in no time.

CONTENTS

Course Modules and Skills

Course Modules

Module 1: Introduction

Module 2: Safety and Hygiene

Module 3: Anatomy

Module 4: Contra Indications

Module 5: Client Record Keeping

Module 6: Brow Shapes and Mapping

Module 7: Products and Equipment

Module 8: Brow Lamination Preparation and

Aftercare

Module 9: Brow Lamination Module 10: Failed Attempts

Business Builder Course

We also have our business builder course that guides you through the process of setting up the right way if you are looking to set up a business or work from home.

This Course Covers:

- Business Setup
- Online Setup
- Traditional / Offline Marketing
- Online Marketing

Ask us for more information about this.

Skills You Will Attain:

Brow Lamination:

You will be given written instructions and video tutorials on the step-by-step process of brow lamination.

Our video tutorials include models with full brows, sparse brows, uneven brows and Asian brows. They all need to be treated a little differently.

Brow Shapes and Mapping:

Eyebrow shaping can enhance the shape of your face and draw attention to your eyes.

By shaping your eyebrows, you can create a more symmetrical look and make your eyes appear larger. This can draw attention to your best features.

Brow Preparation and Aftercare:

Preparation for brow lamination is just as important for the brow technician as it is for the client to ensure a thorough service, great results and client retention.

To ensure that your clients' brows stay clean and intact after the brow lamination service it is imperative that you inform your clients of the best advice for aftercare.

This can be done verbally and enforced with a take home card for them to refer to.

PRODUCT KIT

All the Products and Equipment You Need

Our Brow Lamination Product Kit is the most comprehensive student kit in the industry. It covers everything you need to learn all services and there is enough product included so that you can continue to provide services once you've finished the course. All products and equipment are professional, industry standard.


Elleeplex Profusion Lash & Brow Lamination Starter Kit includes:

15 Lifting and 15 Setting Sachets Flex Rods Combo Pack Glue Elleebana Makeup Remover 30ml Application Brush Precision Lifter Tool

Elleeplex ReGen (Minimum of 15 treatments)
1 pack disposable mascara brushes
1 pack micro brushes



PRICING PAYMENT PLANS



OUR GUARANTEE

If you have any doubts at all about whether this course will work for you, we have a 30 Day, No Questions Asked, Money Back Guarantee. That means you can try the course risk-free, and if it's not what you're looking for, just let us know within 30 days and receive a full refund



WHO IS THIS FOR?

You May Be Asking These Questions...

Can I Start A Business?

This course is best suited for someone looking to start a business in Brow Lamination, whether at home or in another setting, providing services to their own clients.

At the end of the course, you will have professional Brow Lamination skills that you can earn a living from by providing services in Brow Lamination.

If you are purchasing our product kit, you will have all of the products and equipment you need to perform services on your own - all of our products are professional grade salon products and brands.

We have been delivering skills courses in beauty and hair for 15 years now, and by far the most popular option for our students is to start their own business.

Many work from home around their other commitments and some start stand alone salons. We even have students who work in the industry doing mobile services. It's entirely up to you and what suits your lifestyle.

From our experience with thousands of students, starting a business gives you the most freedom and flexibility, while maximizing your income.

Can I Get A Job?

As there is no licensing or formal education requirements in New Zealand*, you can get a job working in a salon with our certificate.

But, like any job, it's going to depend on your skill level and whether a particular salon / business owner decides you are a fit for their business. We obviously cannot guarantee a job after completing our courses.

Salons differ though and there are many that only hire people with accredited qualifications or apprenticeships.

And some will only let you do an apprenticeship with them as apprentices are on much lower wages.

So if you are looking to work at a particular place, then ask them first if our certificate will be enough or discuss it further with our Student Enrolment Advisers.

QUALIFICATIONS

The Certificate You Receive

Certificate of Completion

On successful completion of our Brow Lamination Certificate Course, you will receive a certificate of completion.

This is all you need to help you demonstrate your skills, work in the industry, get insurance or start a business.

You do not need an accredited training program or apprenticeship to provide nail services in New Zealand.

Licensing & Regulatory Information

Our certificate is legally valid in Australia and New Zealand (and many other countries) to allow you to set up your own business or start working in a salon.

Brow lamination is a skill acquired by getting beauty therapist training in the country. As per the government's career site, there are no entry requirements for practising brow lamination:

There are no specific requirements to become a beauty therapist. However, a certificate or diploma in beauty therapy is recommended.

More information is here: https://www.careers.govt.nz/jobs-database/retail-and-personal-services/hair-beauty/beauty-therapist/how-to-enter-the-job#:~:text=Entry%20requirements,Beauty%20Therapy%20(Level%204).

However, if you're outside of New Zealand or Australia, we'd recommend checking the regulations within your local area to see if different qualifications or licenses are required.

This means that many other training avenues have opened up for those interested in entering the beauty industry at a fraction of the price and with far less time restraints than traditional training.

So just to clarify, if you are in a country like New Zealand, where there is no licensing requirement our Certificate is all you need to work in, or own and run a salon.

HOW IT WORKS

We Hold Your Hand The Entire Way!

We've been training students online in hair & beauty for over 15 years. In that time, we have perfected our online platform, content, our feedback and guidance processes to enable our students to become highly proficient in professional hair & beauty skills.

Guidance from Brow Lamination Professionals

Our Professional Brow Lamination Instructors use our unique technology to provide the guidance and tuition that you need to learn everything you need to know and hone your practical skills.

Our mobile app makes it easy for you to capture your work the right way every time. Plus, our video feedback system ensures it feels like our instructors are right there with you at every stage.

With our 4-step process outlined below, you will learn skills systematically, allowing you to perfect each one under the careful guidance of your instructor. Each stage builds on the previous one, equipping you with the skills to create a successful career.

Theory

You will learn all of the theory you need through our online learning platform via both video content and online manuals. You will also participate in the online quizzes and have a final exam at the end of the course.

Guidance

We give you feedback and guidance on your work. Yes, we assess the work on each of your models and give you constant feedback on each of your skills at each step to keep you on track. Our courses are highly interactive.

Practice

You will practice your skills step by step, starting with the foundations and moving onto the full services. We guide you through each stage, showing you exactly what to do and how to use the products for every service.

Perfection

You'll practice every service you're learning until you've perfected it. And once again, we'll be with you every step of the way. If you follow our instructions and take on the feedback and guidance you will master the skills we are teaching you.